

### CARDINAL LIMITED PACKAGE

- Easytec Control Panel with Bluetooth App Control
- · Single Bowl, Stainless Steel Kitchen Sink
- 21" 2-In-1 Range And Oven
- Hidden Hinge Cabinetry
- · Hardwood Slide Fascia
- Ceiling Fan
- · Winegard 360+ (FM, TV Antenna W/ 4G & Wifi Extender Prep)
- Dual Awnings with Led Light Strip (Most Models)
- Night Roller Shades
- 1.6 CU FT OTR Microwave
- · Flip-Up Night Stands
- 17 CU FT 12V Refrigerator
- Solid Surface Kitchen Countertops
- · Huge Pantry with Drawers (Most Models)

### EXTENDED SEASONS CAMPING PACKAGE

- 12V Heat Pads with Underbelly Ducted Heat
- 35K BTU Furnace
- (2) 15K BTU Main A/C & Bedroom A/C
- 10 Gallon Gas/Electric Quick Recovery Water Heater
- Exterior Ventilated Attic for Breathable Roof
- · Underbelly Armor ABS Underbelly Panels
- (2) Ceiling Vents with Fan
- Tufflex PVC Roof Membrane
- · Electric Fireplace Living Area
- Full Pass-Thru Front Storage with Forced Air Heat
- Sidewalls: 2" High Density Block Foam Insulation (R-9)
- · Roof: Fiberglass and Foil Insulation (ER38)
- Floor: Residential And Foil Insulation (ER38) with 5/8" Tongue and Groove Plywood

# **ESSENTIALS PACKAGE**

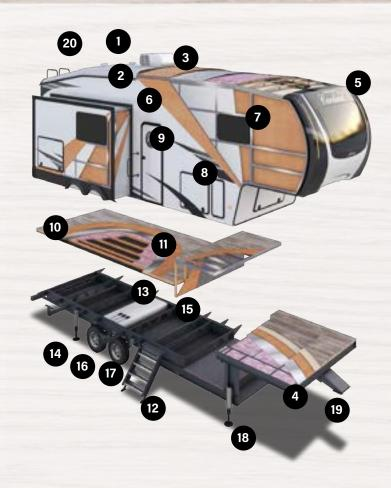
- Vacuum Bonded, Welded Aluminum Structure
- · Z-Frame Construction with Massive Storage
- · Flush Floor Galley Slide-Out
- Massive Walk-In Closet with Stackable Washer/Dryer Prep
- 100% Linoleum Interior
- Quad Solid Step at Entry
- · Portable Ladder Prep Bracket for On-The-Go Portable Ladder
- 7,000 LB Axles with G-Rated Tires
- · Rear Observation Camera Prep
- Aluminum Roof Wrap
- Zero Floor Ducting (In-Wall And Cabinets)
- (TPMS) Tire Pressure Monitoring System
- Rhino Pin Box
- Hydraulic 6 Point Automatic Leveling and Slide-Outs with Unity Pump
- Keyed Alike, Metal Slam Latch Baggage Doors
- 2" Accessory Receiver
- 32" Friction Hinged Entry Door
  72x80 King Bed W/ 110 Outlets On Sides

# 2023 OFF THE GRID PACKAGE

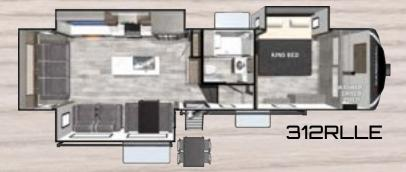
- 260 Watt Monocrystalline Roof Mounted Solar Panel
- 30 Amp Solar Controller
- · Portable Solar Panel Prep at Sidewall
- Prep For 2nd 260 Watt Roof Mounted Sloar Panel
- 110V Inverted Loop Of Outlets Prepped for Inverter
- 12V Entertainment TV with Built-In Soundbar

# CARDINAL CONSTRUCTION


- 1. Exterior Ventilated Attic for Breathable Roof
- 2. PVC Roof Membrane w/ lifetime warranty
- 3. 3/8" Plywood roof decking for Fully Walkable Roof Construction
- 4. LCI Next Gen "Z" Frame 12" Main I-beam
- to 10" drop I-beam
- 5. Front Windshield on select Floorplans
- 6. 2" Thick Vacuum Bonded Main sidewalls
- and Slide Boxes
- 7. Aluminum Framed Window, Door & Slide openings for Max Strength
- 8. Metal Slam Latch Compartment Doors
- 9. 32" x 76" Extra Large Entry Door
- 10. 5/8" Tongue and Groove Plywood Main and Upper Floor Decking
- 11. Two Layers Batten insulation & Radiant Foil in Roof, Floor & Caps
- 12. Solid 4 Step Entry Steps Hinged to Lock in Door Frame
- 13. Forced Air Furnace Heat & 12V Tank Heaters in Subfloor
- 14. Road Armor Suspension
- 15. Underbelly Armor for Best in Class Protection (4' ABS Panels)
- 16. 7,000 lbs Easy Lube Dexter Axles with Never Adjust Brakes
- 17. G-Range Tires Standard on All Cardinals
- 18. 6-Point Hydraulic Leveling
- 19. 21,000 lbs Pin Box
- 20. Roof Mounted Solar Panel



# CARDINAL FLOORPLANS









| SPECIFICATIONS | 312RLLE    | 367DVLE    | 379MBLE    | 383BHLE    |
|----------------|------------|------------|------------|------------|
| Hitch Weight   | 1,735 lb.  | 2,413 lb.  | 2,465 lb.  | 2,015 lb.  |
| UVW            | 10,649 lb. | 11,878 lb. | 12,534 lb. | 12,789 lb. |
| ccc            | 4,851 lb.  | 3,622 lb.  | 2,966 lb.  | 2,711 lb.  |
| Length         | 35′ 6″     | 40′ 7″     | 42' 4"     | 43′ 5″     |
| Height         | TBD        | TBD        | TBD        | TBD        |
| Fresh Water    | 60 gal.    | 60 gal.    | 60 gal.    | 64 gal.    |
| Gray Water     | 45 gal.    | 45 gal.    | 83 gal.    | 67 gal.    |
| Black Water    | 45 gal.    | 45 gal.    | 45 gal.    | 79 gal.    |
| Awning         | TBD        | TBD        | TBD        | TBD        |











Scan for additional specs, photos, videos, and more!





PRE-DELIVERY INSPECTION FACILITY 20,000 square feet of quality assurance. The bare exentials for a premium product. This state-of-the-art facility gives immediate daily feedback to production for quality assurance in every unit built.

#### **CUSTOMER SATISFACTION**

**FOREST RIVER** encourages you to **BUY** LOCAL

www.ForestRiverBuyLocal.com

GVWR (Gross Vehicle Weight Rating) - is the maximum permissible weight of the unit when fully loaded. It includes all weights, inclusive of all fluids, cargo, optional equipment and accessories. For safety and product performance do

GAWR (Gross Axle Weight Rating) - is the maximum permissible weight, including cargo, fluids, optional equipment and accessories that can be safely supported by a combination of all axles.

UVW (Unloaded Vehicle Weight)\* - is the typical weight of the unit as manufactured at the factory. It includes all weight at the unit's axle(s) and tongue or pin and LP Gas. The UVW does not include cargo, fresh potable water, additional optional equipment or dealer installed accessories.

CCC (Cargo Carrying Capacity)\*\* - is the amount of weight available for fresh potable water, cargo, additional optional equipment and accessories. CCC is equal to GVWR minus UVW. Available CCC should accommodate fresh potable water (8.3 lbs per gallon). Before filling the fresh water tank, empty black and gray tanks for more cargo capacity.

\*Estimated Average based on standard build optional equipment. \*\* Estimated average based on standard build optional equipment. Values estimated at time of printing.

Each Forest River RV is weighed at the manufacturing facility prior to shipping. A label identifying the unloaded vehicle weight of the actual unit and the cargo carrying capacity is applied to every Forest River RV prior to leaving our facilities. The load capacity of your unit is designated by weight, not by volume, so you cannot necessarily use all available space when loading your unit.

All information contained in this brochure is believed to be accurate at the time of publication. However, during the model year, it may be necessary to make revisions and Forest River, Inc., reserves the right to make all such changes without notice, including prices, colors, materials, equipment and specifications as well as the addition of new models and the discontinuance of models shown in this brochure. Therefore, please consult with your Forest River, Inc., dealer and confirm the existence of any materials, design or specifications that are material to your purchase decision.

©2023 Cardinal, a division of Forest River Inc., a Berkshire Hathaway company.

Download our Forest River mobile app or visit our dynamic online manual to enhance your ownership experience. These interactive options provide incredible ease and insight into use, maintenance and enjoyment of your Forest River product.

Ranging from "How-To" videos, pictures and illustrations of various components, systems and features, to fully searchable content and downloadable PDFs for individual component owner's manuals, answers are always just a click away. View the online manual at www.forestriverinc.com/OnlineManual or download our FREE app from the App Store or Google Play!









# Learn More

Scan this barcode using a QR Reader on your smart phone to learn more about Forest River.



#### 24/7 EMERGENCY ROADSIDE ASSISTANCE WITH VEHICLE PURCHASE

TOWING JUMP-STARTS TIRE CHANGES FLUID DELIVERY LOCKOUT

WINCH-OUT MOBILE MECHANIC TECHNICAL SUPPORT DEALER LOCATOR



VALID FOR 1 YEAR FROM DATE OF PURCHASE