

EVERYTHING AT THE RIGHT PRICE Class A Diesel Pusher

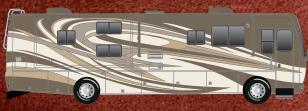
The Astoria has been redesigned from the ground up and ushers in the dawn of a new era in affordable luxury. This diesel pusher is available in multiple 40' floor plans and is powered by a 360 HP Cummins ISB XT engine.















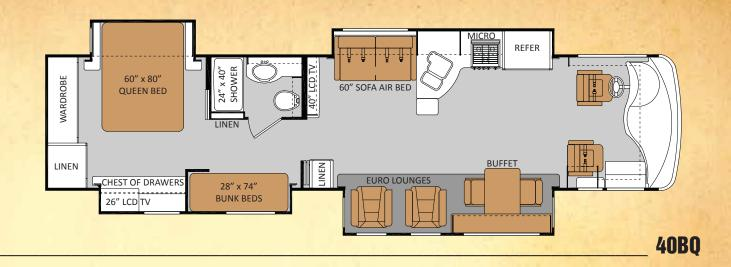
CHAMPAGNE ICE

RENAISSANCE

TRUFFLE

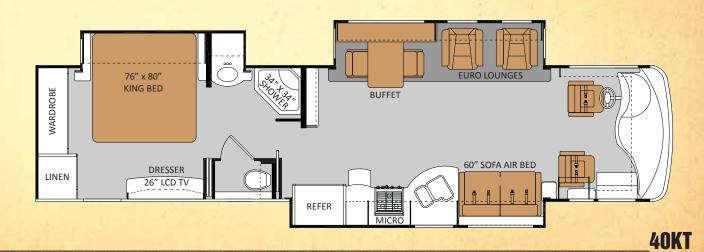
40BQ

Chassis	. Freightliner
Gross Vehicle (GVWR)	32,400
Gross Combined (GCWR)	42,400
Wheel Base	266"
Exterior Length (without ladder)	39'10"
Exterior Height (with air conditioning) .	13'
Exterior Width (without mirrors)	101"
Interior Height	
Awning Size	
Fuel (gallons)	
LPG (pounds)	126
Fresh/Waste/Grey Water (gallons)	
Water Heater (gallons)	
Furnace (BTUs)	
Exterior Storage Capacity (cubic feet)	
, , , , , , , , , , , , , , , , , , ,	



40KT

10111	
Chassis	Freightliner
Gross Vehicle (GVWR)	32,400
Gross Combined (GCWR)	42,400
Wheel Base	266"
Exterior Length (without ladder)	39'10"
Exterior Height (with air conditioning)	13
Exterior Width (without mirrors)	101"
Interior Height	85"
Awning Size	21
Fuel (gallons)	
LPG (pounds)	126
Fresh/Waste/Grey Water (gallons)	95/51/51
Water Heater (gallons)	
Furnace (BTUs)	
Exterior Storage Capacity (cubic feet) .	215



IMPORTANT - PLEASE READ: Information published within this brochure reflects product design, fabrication, material, components and specifications at the date of printing. If your vehicle was manufactured before this brochure was published this information may not be accurate because vehicles assembled before the brochure was published may not have the same design, fabrication, materials, components and specification as represented in the brochure. If your vehicle was manufactured after this sales brochure was published the representations may not be accurate because, for product improvement reasons, we reserve the unilateral right, at any time, without prior notice, to make changes in product design, material, components and specifications. The date the brochure was published (i.e. "Julian date") is set forth on the lats page of the brochure (Terrand HIFORMATION 15 DECISION, PLEASE CONSULT WITH YOUR SELLING DEALERSHIP TO CONFIRM THAT THE INFORMATION 15 ACCURATE WITH RESPECT TO THE VEHICLE YOU ARE CONSIDERING PURCHASING. Photographs in the brochure may depict optical equipment of may only be available in certain floor plans. We reserve the right to make changes in prices and models and to discontinue models without notice or obligation. Components, appliances and the chassis may have been manufactured in a calendar year before the vehicle's designated model year. All capacities are approximate. The actual length of the vehicle may differ from that indicated in the brochure due to variances in the manufacturing processes and/or installed components. All dry weights are based on standard model features and donot include optional features or equipment. Components, appliances and features may differ to conform to local codes. Due to EPA environmental restrictions, engine power and torque ratings may change during any model year. The Thor Motor Coach logo and its design are registered trademarks. Other products and components and printing. Component part and appliance manufacturer is suce limited warranties covering

STANDARD FEATURES AND OPTIONS

EXTERIOR

- Radius corner domed TPO roof
- Fiberglass Front and Rear Caps
- Black Framed Dual Pane Windows
- Full Body Paint with Gelcoat walls
- Color Coordinated Electric Entry Door Awning and Electric Patio Awning with Remote Control
- Slide Out Topper Awnings
- Fog Lights
- Two Patio Lights (One each side)
- Full Basement, Pass-Through Storage
- Side-Hinged Locking Aluminum
 Compartment Doors
- Gas Pistons on Exterior Storage Doors
- Lighted Storage Compartments
- Rear Ladder

EXTERIOR OPTIONS

- Invisible Bra
- Easy Slide Storage Tray

CHASSIS

- Freightliner XC Raised Rail Chassis
- ISB-XT 360-hp Cummins Engine with 800 ft lb of Torque
- 6 Speed Allison MH-3000 Automatic Transmission
- 22.5" Radial Tires
- Aluminum Wheels
- Front "Air Disc" brakes
- Air-Ride Suspension
- Exhaust Brake
- Dual Fuel Fills
- Emergency Start Circuit
- Full Width Stainless Stone Guard with ASTORIA Emblem
- 10,000 lb Trailer Hitch
- One Touch Fully Automatic 4 Point Leveling Jacks

COCKPIT

- Electric Windshield Day/Night Privacy Shade
- Manual Side Shades
- 6 Way Power Ultra Leather Reclining Driver and Passenger Seats
- 3-Point Wall-Mounted Seat Belts
- Driver and Passenger Overhead Storage Cabinetry
- Drink holders & Map Lights
- Front Mount Chrome Power Mirrors with Heat
- 3-Camera Back-up Monitor System with Audio
- Premium AM/FM Radio with In-Dash CD Player
- Air Horn
- Dash Fans
- Electric Step Cover

INTERIOR

- Solid Wood Raised Panel Cabinet Doors Throughout
- Day/Night Shades in Living Area and Bedroom
- Porcelain Tile Throughout
- Halogen Lighting Throughout
- Living Room Pin-Up Lights
- Ultra Leather Sofa/Air Bed (Passenger Side) (40KT only)
- Ultra Leather Sofa/Air Bed (Driver Side) (40BQ only)
- (2) Euro recliners (Driver Side) (40KT only)
- (2) Euro recliners (Passenger Side) (40BQ only)
- Cantilever Buffet with Additional Storage and Two Chairs
- Bunk Beds (40BQ only)

INTERIOR OPTIONS

- Ultra Leather Sofa/Air Bed (Driver Side) with Ultra Leather Loveseat (Passenger Side)
- Ultra Leather Sofa/Air Bed (Passenger Side) with Ultra Leather Loveseat (Driver Side)
- Dream Dinette Booth Dinette with Wood Edge Table
- Two folding chairs

KITCHEN

- Solid Surface Kitchen Countertop, Range Cover and Sink Covers and Lav Countertop
- Tile Kitchen Backsplash
- 12 CuFt Four Door Refrigerator with Icemaker
- 3 Burner Cooktop
- 1.1 cu ft Space Saver Microwave/Convection Oven
- Single Lever Faucet with Sprayer

ENTERTAINMENT

- 40" High Definition LCD TV in Living Area
- 26" High Definition LCD TV in Bedroom
- (2) Flip Down LCD Monitors w/ DVD Player in Bunks (40BQ)
- 5.1 Surround Sound Home Theater with DVD/ CD Player and Built-In AM/FM Tuner
- AM/FM stereo / CD/DVD Player in Bedroom
- Satellite Dish Prep
- Satellite Receiver Pre-Wire in Bedroom

ENTERTAINMENT OPTIONS

- Exterior Entertainment Center with 32" High Definition LCD TV
- Winegard High Definition Automatic Satellite Dish

BEDROOM & BATHROOM

- Queen Bed with Pillow Top Mattress (40BQ)
- King Bed with Pillow Top Mattress (40KT)
- Bedspread & Pillow Shams with Throw Pillows
- Full Height shower with Door
- Skylight in Shower
- Foot flush porcelain toilet with sprayer

SAFETY & CONVENIENCE

- Systems Control Panel
- Carbon Monoxide, Propane, and Smoke Detectors
- Fire Extinguisher

ELECTRICAL & PLUMBING

- Dual 13.5K BTU Ducted Central Air Conditioning
- Fantastic® Power Vent in Kitchen
- Power vent in Bathroom
- (2) 20,000 BTU Ducted Electronic Ignition Furnace
- 50-AMP, 120-volt service
- Onan 8.0 kW Quiet Diesel Generator
- 2000-watt inverter / 100-amp Converter
- (4) 6-volt Auxiliary House Batteries
- Battery Disconnect
- 10-gallon Gas/Electric Water Heater with Electric Ignition
- Water Heater By-Pass Kit
- Stackable Washer and Dryer Prep
- Enclosed Heated Potable and Holding Tanks
- Black Tank Flush
- E-Z Flow Water Panel w/ Whole-House Water Filtration
- Exterior Shower

ELECTRICAL & PLUMBING OPTIONS

- Energy Management System
- (2) Heat pumps

(I)

YOUR LOCAL TMC DEALER:

RVIA

Go RVing.



P.O. BOX 1486 • ELKHART, IN 46515 • CUSTOMER SERVICE: 800-860-3812 • SALES DEPARTMENT: 800-860-5658 • **ASTORIARY.COM**



