





# BUILT FOR YOUR TOYS AND FOR YOU, TOO

Extreme liveability meets extreme versatility in the 2012 Jayco ZX toy haulers. With three models to choose from, all packed with Jayco's legendary durability, there's no reason to sacrifice comfort for garage space. In fact, there's plenty of room for everything—and everyone—you need for an unforgettable time with all your favorite toys. No matter which ZX model you choose, you're always ready for an off-road adventure.

# **OCTANE ZX**

Octane ZX boasts four phenomenal floorplans, each with ample living space and plenty of garage storage. Octane ZX Super Lite weighs in at just 4,060 pounds, making it one of the lightest toy haulers on the market, while Octane ZX sports a full-featured kitchen with Concord Cherry cabinetry.

SLEEPING CAPACITY | UP TO 9

EXTERIOR LENGTH | 20' 7"- 33' 6"

UNLOADED WEIGHT | 4,060-7,600

FLOORPLANS | 4

# **RECON ZX**

Combining the liveability you expect from Jayco with the toughness and durability you demand, Recon ZX is a hard-core hauler. Thanks to its vacuum-bonded garage floor, Recon is built to support the weight of your toys, while an integrated electric lock and a hinged spring-assist ramp door make it easy to access your garage.

SLEEPING CAPACITY | UP TO 12

EXTERIOR LENGTH | 42' 7"- 43' 6"

UNLOADED WEIGHT | 13,440-14,010

FLOORPLANS | 3

TOY HAULERS





# **EASY ACCESS**

Loading your toys just got easier thanks to the Octane ZX's rounded-corner ramp door, angled at 11 degrees for easy access. Complete with Gripstar anti-slip, non-skid material, you'll never have to worry about packing up your motorcycles or ATVs in the rain.







# **MAKE ROOM**

With so many fold-away features, including a fold-away dinette and a fold-away sofa, Octane gives you room to stow all your stuff without sacrificing the comfort you expect.

# **SLEEP TIGHT**

There's plenty of space to spread out with a queen bed, the garage's retractable electric bunks, fold-away dinettes and sleeper sofas. So rest up. Tomorrow's another adventure.

# **DIG IN**

Thanks to innovative floorplans, the Octane ZX sports a full-featured kitchen with deep, double-bowl sink, microwave with carousel and Concord Cherry cabinetry.



**YOU WANT YOUR RV TO LAST A LONG TIME.** And nobody stands behind their RVs like we do. Our exclusive 2-year Co-Pilot Warranty is the best in the business. But it's more than just a number. Each and every Jayco undergoes rigorous quality control testing to make sure it holds up to that warranty, which in turn means less maintenance and a more reliable resale value.

# **BETTER AVERAGE RESALE VALUE**

In the last three years, Jayco owners have been banking on their investments. According to the NADA, Jayco's average resale value was 4.81% higher than the competition, giving Jayco the top resale value in the RV industry.








# A TOY HAULER'S DREAM

Five years down the road, the ZX will still be a toy hauler's dream. Complete with  $\bf A \mid$  in-floor steel storage compartment,  $\bf B \mid$  flush floor-mounted tie-down rings anchored to the frame and  $\bf C \mid$  an integrated hinged spring-assist ramp door, it's packed with amenities for every adventure.

# **LESS MAINTENANCE**

Our top-quality materials and production techniques let you spend more time enjoying your new RV and less time maintaining it.



# EXTREME DURABILITY

You want your toy hauler to be tough enough to handle whatever the road throws at it. That's where the **A** | MOR/ryde suspension system comes in. Replacing typical steel equalizers, MOR/ryde uses rubber springs to create a smooth ride while helping isolate road shock, so ZX will hold up for the long haul (n/a Super Lite).

# ROADSIDE ASSISTANCE

Travel worry-free with Jayco's Customer First Roadside Assistance program, yours at no cost during your first year of ownership. This program is offered through National Motor Club, the largest RV emergency road service in the country, and gives you immediate access to dependable roadside assistance with one simple call.



With Jayco, you get more amenities, more liveable, home-like features and superior construction for better durability and greater resale value. Simply put, you won't find another RV packed with more TRUE VALUE — from the time of purchase to the time you sell.

## STANDARDS AND OPTIONS

# STANDARD INTERIOR EQUIPMENT

2-burner range (SL)

3-burner range with 9,000-BTU Super Burner and piezo igniter (n/a SL)

6-panel residential-style passage doors (n/a SL) 22" digital LCD HDTV (n/a SL)

ABS tub/shower surround

A/C ducts in front bedroom (select models)

Ball bearing drawer guides, 50-lb. capacity with full-drawer extension Bed lifts up easily on struts with storage below

(select models)

Cover for sink/cutting board (1) Concord Cherry cabinetry with raised-paneled

doors and drawers on overheads

Crank-up digital TV antenna with signal booster Deep double-bowl sink

Electric queen bed, 600-lb. capacity (SL)

Fold-away sleeper/sofa

Glass shower door (select models)

Indoor/outdoor dinette table Marine toilet with foot flush

Pleated night shades throughout (n/a SL) Vinyl flooring throughout

Window drapes (SL)

#### STANDARD EXTERIOR EQUIPMENT

30-amp electric service

Aluminum rims (n/a SL)

Auto-ignition furnace with wall thermostat

Battery tray on A-frame (SL)

Cable and satellite TV prepped (n/a SL)

Dexter Nev-R-Adjust brakes

Diamond-plated panel on front

Double 20-lb. propane bottles with regulator (SL) Double 30-lb. propane bottles with regulator (n/a SL)

Double battery tray on A-frame (n/a SL) E-Z Lube axles

Fully decked roof with 3/8" Structurwood and tapered truss rafters

Generator prep with 19-gal. fuel tank (n/a SL) High-intensity rear ramp lights (2)

- 1-Class cambered structural-steel I-beam frames
- Laminated, unitized 2" laminated floor construction with tubular aluminum frame Lockable baggage doors, insulated and radius-

cornered with heavy-duty grab handles (n/a SL) Marine-grade exterior speakers (2)

MOR/ryde CRE 3000 rubber axle equalizer (n/a SL) One-piece, seamless rubber roof

Rain guttering, molded with extended drip spouts

Spare tire and carrier

Systems monitor panel

Outside shower

Tinted safety-glass windows

Water heater bypass system

Water system winterization kit

# STANDARD RAMP AND CARGO EQUIPMENT

6' 6" ramp door, 2,000-lb. capacity, 96" wide ramp door opening (SL)

7' ramp door, 2,000-lb. capacity, 96" wide ramp door opening (n/a SL)

Beaver tail transition ramp (n/a SL)

Cam-style latches and keyed lock(s) on ramp door

Tlush floor-mounted tie-down rings anchored to frame, 2,500-lb. capacity each

Garage vent ports

Non-skid flooring on ramp door

Overhead storage cabinets (n/a SL) Retractable electric bunk beds (n/a SL)

Retractable screen wall (n/a SL)

Rubber torsion assist ramp door

Welded-steel storage compartment in garage floor (n/a SL)

## OPTIONS

24-gal. fuel station

4,000-watt generator with auto changeover switch (n/a SL)

Aluminum rims (SL)

Duracell Power Package: 12V jump start battery, compressor, 900-amp work light (n/a SL) Electric queen bunk bed with flip-over sofa with super U-dinette (n/a with free-standing table option) (n/a SL)

Electric queen bunk bed with flip-over sofa, 600-lb. capacity

Fold-away dinette (on door side) (n/a SL)

Fold-away sofa (on door side) (SL)

Free-standing table with 2 chairs (n/a with

Super U-dinette option) (n/a SL)

Retractable screen wall (SL) Roll-up carpet in cargo area

Satellite kit (dish, tripod and A/V cables) (n/a SL)

Self-contained 3,500-watt generator (SL)

Sony Xplod 10" subwoofer and 500-watt amplifier ToyLok retractable security cable (n/a SL)

Transition ramps (2) (n/a SL)

# **CUSTOMER CONVENIENCE PACKAGE**

1 6-gal. gas/electric DSI auto-ignition water heater with stainless insert

13,500 or 15,000-BTU A/C with wall thermostat

Bathroom power vent

Bi-fold range cover (n/a SL)

Carefree patio awning with adjustable pitch (SL)

Carefree Travel'r 12V electric patio awning with adjustable pitch (n/a SL)

Convection microwave

Flush-mounted refrigerator with Pebble Grain insert (5 cu. ft. in SL, 6 cu. ft in Octane ZX)

Louvered-directional ceiling vents (n/a SL)

Skylight in tub/shower (n/a SL)

Sony AM/FM/CD stereo system with speakers

(2 in SL, 4 in Octane ZX) Stabilizer jacks (2 in SL, 4 in Octane ZX)

Water purification system

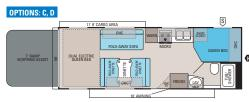
# **FLOORPLANS**

# OPTIONS: A, B



# OCTANE ZX SUPER LITE | 161

Ext. Length: 20' 7" Ext. Height: 126" Unloaded Wt. (lbs.): 4,060 Sleeps: 2-4



# OCTANE ZX | T24Z

Ext. Length: 28' 6" Ext. Height: 147" Unloaded Wt. (lbs.): 6,545 Sleeps: 7-9



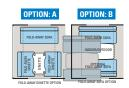
# OCTANE ZX | T26Y

Ext. Length: 30' 7" Ext. Height: 147" Unloaded Wt. (lbs.): 6,890 Sleeps: 7-9



# OCTANE ZX | T29A

Ext. Length: 33' 6" Ext. Height: 147" Unloaded Wt. (lbs.): 7,600 Sleeps: 7-9







FOR A COMPLETE LIST OF STANDARDS, SCAN HERE WITH YOUR SMARTPHONE OR VISIT JAYCO.COM

# INTERIOR DÉCOR CHOICES

CRIMSON







# **SPECIFICATIONS**

SPECIFICATIONS						UNLOADED		GROSS	CARGO	FRESH WATER	GRAY	TOILET/BLACK
				EXT.		VEHICLE	DRY HITCH	VEHICLE	CARRYING	CAPACITY (GAL.)	WASTEWATER	WASTEWATER
		EXT.	EXT.	HEIGHT	INT.	WEIGHT	WEIGHT	WEIGHT	CAPACITY	(WITH WATER	CAPACITY	CAPACITY
	FLOORPLAN	LENGTH	WIDTH	(WITH A/C)	HEIGHT	(LBS.)	(LBS.)	RATING (LBS.)	(LBS.)	HEATER)	(GAL.)	(GAL.)
OCTANE ZX SL	161	20' 7"	102"	126"	81"	4,060	615	7,000	2,940	37	28	32.5
OCTANE ZX	T24Z	28' 6"	102"	147"	99"	6,545	850	10,250	3,705	102	35	48
	T26Y	30' 7"	102"	147"	99"	6,890	1,000	10,900	4,010	102	35	35
	T29A	33' 6"	102"	147"	99"	7 600	1 170	11 950	4 530	102	35	35



# **ROOM TO RELAX**

With a super-roomy living area, multiple slideouts, a full-sized kitchen and a freakish amount of storage space, you won't have to sacrifice comfort. Plus, with Recon's optional cargo area electric queen beds, there's plenty of room for your friends.



# **STUNNING**

Hard-core on the outside, but stylish inside, Recon ZX boasts a stunning kitchen with high-gloss countertops and a stonecast integral kitchen sink.

# **SWEET SUITE**

The Recon ZX rocks a private bedroom complete with queen-sized bed, a shoe shelf in the closet and residential-style dresser drawers.

# **CLEAN UP**

Don't worry about tracking dirt into your Recon ZX. With a second bathroom connected to the garage, wash away the grit of the day (select models).

# BUILT FOR LEGENDARY LIVEABILITY

Liveability means making your camping experience a comfortable one. Unlike other brands, more features and brand-name components come standard in a Jayco because we believe it's the details that make your RV your home away from home.

# **MORE STANDARD FEATURES**

We pack more standard features into our RVs than anyone else. Even better, they're features we know you'll want, designed to make your RV more home-like, comfortable and convenient. Because at Jayco, it's always been about liveability.







# EQUIPPED FOR YOUR TOYS

With standard features like **A** | Recon' 30-gallon fuel station, **B** | jalousie crank windows and **C** | keyed ramp door lock(s), the ZX is set up for the ultimate toy-hauling experience.

# **BRAND-NAME COMPONENTS**

We like living up to the name we've built for ourselves. That's why we only use dependable components in our RVs, made by companies that value their reputation as much as we do ours.

# SWEET FEATURES

Whether you're cooking in your kitchen, cranking tunes in your toy hauler or powering up your ATVs, the ZX offers up top-notch names, like **A** | a Sony stereo system with exterior speakers, **B** | Recon's Corian high-gloss kitchen countertops and **C** | a fuel-efficient Onan generator.









With Jayco, you get more amenities, more liveable, home-like features and superior construction for better durability and greater resale value. Simply put, you won't find another RV packed with more TRUE VALUE — from the time of purchase to the time you sell.

## STANDARD INTERIOR EQUIPMENT

3-burner range with 9000-BTU SuperBurner and piezo igniter

6-panel residential-style passage doors

32" LCD HDTV in living area

50-amp electric service with quick-connect power cord and storage bracket

Auto-ignition furnace with wall thermostat Ball bearing drawer guides, 100-lb. capacity with full-drawer extension

Corian high-gloss kitchen countertops with stonecast integral bowl sink

Corian cover for sinks (2)

Crank-up digital TV antenna with signal booster Drawer storage below dinette seats

Hardwood slideout fascia boards

Hide-a-bed sofa with air mattress (select models)

High-intensity 12V lighting package

Main door solid hardwood interior grab handle Oversized 21" oven

Porcelain stool(s) with foot pedal Prepped for second A/C

Prep for washer/dryer

Recessed command systems monitor center with sliding glass door

Residential-style dresser drawers

Residential-style pre-drilled and screwed cabinet construction

Storage drawers built into loft steps (select models)

TV cabinet with satellite and cable jacks

Under-bed storage with gas struts

Wall-mounted loft ladder (select models)

# STANDARD EXTERIOR EQUIPMENT

16" radial tires

Battery box and disconnect switch for 2 batteries Black holding tank sprayer

Cable and satellite TV prepped

Dexter Nev-R-Adjust brakes Double 30-lb. propane bottles with regulator Electric-powered front jacks, independent

E-Z Lube axles Fuel station with 24-gal. fuel tank

Generator prep, includes wiring

High-gloss Lamilux 4000 fiberglass sidewalls High-intensity rear ramp lights (2) I-Class cambered structural-steel I-beam frames Lockable baggage doors, insulated and radius-

cornered with heavy-duty grab handles MOR/ryde CRE 3000 rubber axle equalizer

One-piece underbelly cover Outside shower

Polar Barrier insulation package Rain guttering, molded with extended drip spouts above full length of unit and above each slideout Seamless rubber roof

Sony marine-grade exterior speakers (2) Stor-Galore basement storage with multiple

tie-down rings Reflective foil insulation in main living area, bedroom and all slideout floors

Tinted safety-glass windows TuffShell vacuum-bonded laminated sidewalls with tubular aluminum frame

■ TuffShell vacuum-bonded 5" crowned laminated roof with aluminum trusses Vacuum-bonded laminated 2" garage floor

Welded aluminum floor studs on 16" centers with 5/8" tongue-and-groove decking

# Uni-Dock utility center, heated and enclosed

Water heater bypass system

Water system winterization kit

## STANDARD RAMP AND CARGO EQUIPMENT

7' 10" door/ramp, 2,000-lb. capacity with 96" wide ramp door opening

Beaver tail transition ramp

Diamond plate splash guard

Flush floor-mounted tie-down rings anchored

to frame, 2,500-lb. capacity each

Garage vent ports

Hinged spring-assist ramp door with

electric latches

Non-skid flooring on ramp door

Overhead storage cabinets Retractable screen wall

Tow-Rax work station

Tuff-ply, rubberized floor liner on garage floor Welded-steel storage compartment in garage floor

5,500-watt generator with auto changeover switch Beverage cooler

Cargo Area Den Package: 32" Sony TV, floor carpet, 2-swivel/reclining chairs

Cargo area powered roof vent

Customer Value Package with 15,000-BTU A/C

Electric gueen bunk bed with flip-over sofa. 600-lb. capacity

Electric stabilizer jacks

High-gloss, gel-coated sidewalls

MOR/ryde pin box

Patio door (select models)

Power package: 12V jump start battery, tire chuck, compressor with plug, 900-amp work light, 2,030 PSI 120V pressure washer with wheel and 1 HP electric air compressor with nylon recoil air hose Roll-up carpet in cargo area

Satellite kit: Dish, tripod and A/V cables

Slideout awnings (3)

# **CUSTOMER CONVENIENCE PACKAGE**

8 cu. ft. flush-mounted double-door refrigerator with raised-panel front

8-lug polished aluminum wheels

12-gal. gas/electric DSI auto-ignition water heater 60" x 80" deluxe mattress, 312-coil, 2" top-side pad 15,000-BTU A/C with quick-cool feature,

louvered-directional ceiling vents

Bathroom power vent

Bi-fold range cover

Burnished Cherry raised-panel cabinet doors

Carefree Travel'r 12V electric patio awning

Collapsible roof ladder Insulated and heated holding tanks

Microwave oven with carousel

Neo-angle shower with ABS surround

Security lights (2)

Skylight in tub/shower

Sony AM/FM/CD/DVD stereo system with four (4) speakers and iPod adapter/charger

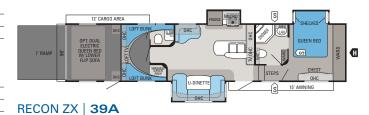
Sony Xplod 10" subwoofer and 500-watt amplifier with exterior remote

Spare tire with carrier 16'

Stabilizer jacks (2)

Water purification system

# **FLOORPLANS**



Ext. Length: 42' 7" Ext. Height: 159" Unloaded Wt. (lbs.): 13,440 Sleeps: 10



Ext. Length: 43' 6" Ext. Height: 162" Unloaded Weight (lbs.): 13,720 Sleeps: 8-12



# RECON ZX | 40D

Ext. Length: 43' 5" Ext. Height: 159" Unloaded Weight (lbs.): 14,010 Sleeps: 6-10

S STORAGE TRAILER HITCH

IAV BATHROOM SINK MICRO MICROWAVE

OHC OVERHEAD CABINETS

FRIDGE REFRIGERATOR WARD WARDROBE

# INTERIOR DÉCOR CHOICES

CRIMSON



WALNUT

FRESH WATER







GROSS

FOR A COMPLETE LIST OF STANDARDS, SCAN HERE WITH YOUR SMARTPHONE OR VISIT JAYCO.COM

CARGO

# **SPECIFICATIONS**

			EXT.	EXT. HEIGHT		VEHICLE	DRY HITCH	VEHICLE	CARRYING	CAPACITY (GAL.)	GRAY	TOILET/BLACK
	EXT.	EXT.	HEIGHT	(WITH OPT.	INT.	WEIGHT	WEIGHT	WEIGHT	CAPACITY	(WITH WATER	WASTEWATER	WASTEWATER
<b>FLOORPLAN</b>	LENGTH	WIDTH	(WITH A/C)	BEDROOM A/C)	HEIGHT	(LBS.)	(LBS.)	RATING (LBS.)	(LBS.)	HEATER)	CAPACITY (GAL.)	CAPACITY (GAL.)
39A	42' 7"	102"	159"	159"	101"	13,440	3,640	18,000	4,560	148	60	60
39C	43' 6"	102"	162"	162"	101"	13,720	3,525	18,000	4,280	148	64	28
40D	43' 5"	102"	159"	159"	101"	14 010	3 780	18 000	3 990	148	64	64

UNLOADED

# A TRADITION OF LIVEABILITY

THE JAYCO STORY BEGAN IN 1968 when Jayco founder Lloyd Bontrager created an innovative, easy-to-use lifter system that led to a better fold-down camper. Loaded with more comforts and conveniences, Lloyd believed his camper would bring people closer together because it was more liveable. A devoted family man, Lloyd's passion extended to his business as well. In fact, our company's success stems from his insistence on treating everyone at Jayco as family — from our factory to our front office, our salespeople to our suppliers, and our customers to our community.

**BLENDING OLD WORLD AMISH CRAFTSMANSHIP WITH INNOVATIVE TECHNOLOGY**, Jayco is the nation's largest family-owned and operated RV manufacturer today. And while our product line has grown considerably over the years, every unit we build is still guided by Lloyd's vision and a humble desire to help make it easier for families to explore together and relax together. It's what separates us from other RV manufacturers. And it's what continues to make Jayco America's Most Liveable RVs.





AMERICA'S MOST LIVEABLE RVS.



Jayco proudly sponsors Tread Lightly!, a nonprofit organization whose mission is to empower generations to enjoy the outdoors responsibly through education and restoration.

Unloaded Vehicle Weight (UVW): Sometimes referred to as "Dry Weight," UVW means the typical weight of this trailer as built at the factory. The UVW, as used in product literature and other promotional materials, does not include cargo, fresh water, propane, options or dealer-installed accessories.

**Gross Vehicle Weight Rating (GWWR):** GVWR means the maximum permissible weight of the trailer, including the UWV plus passengers, personal items, all cargo, fluids, options, and dealer-installed accessories. The GVWR is equal to or greater than the sum of the UVW and the CCC.



From RV insurance to extended warranties, JayPlus has it covered. Ask your Jayco dealer about our exclusive JayPlus program today.

Cargo Carrying Capacity (CCC): CCC means the maximum weight of all passengers, personal items, food, fresh water, propane, tools, other cargo and dealer-installed accessories that can be carried by the trailer. CCC is equal to or less than GWR minus UW. The addition of options will decrease the CCC.

Hitch Weight (HW): The hitch weight, as used in product literature and other promotional materials, does not include cargo, fresh water, propane gas, options or dealer-installed accessories. The addition of these types of items will either add to or subtract from the stated hitch weight



As a Jayco owner, you can be part of the Jayco Jafari International Travel Club. Ask your dealer about the Jafari "flight" in your area, write Jayco or visit our website.

It is important for your safety and enjoyment that your tow vehicle be adequately sized and equipped to tow and handle the GVWR of the RV you select. Review weights and rating of your tow vehicle and consult a competent advisor or questions or advice. Whether you are new to RVing or a veteran, get a feel for the performance of your tow vehicle before heading out on the roadways. When you tow an RV, you must drive differently than when you drive a single vehicle. Practice hooking up, driving, backing up and braking in a safe environment or seek out professional instruction. Jayco affixes a weight label to each RV which lists weight information for that vehicle. See specifications chart inside.

# Jayco, Inc., P.O. Box 460, Middlebury, IN 46540, www.jayco.com @ 💵