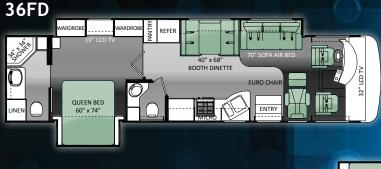
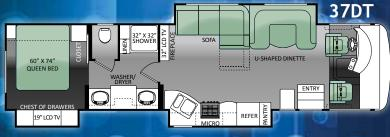
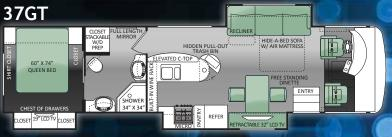
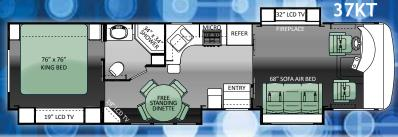
## CHALLENGER





















**36FD** 



37GT



**OLYMPIC CHERRY** 

VINTAGE MAPLE MODEL

MODEL
Chassis
Gross Vehicle Weight Rating (GVWR)
Gross Combined Weight Rating (GCWR)
Wheel Base
Exterior Length (without ladder)
Exterior Height (with air conditioning)
Exterior Width (without mirrors)
Interior Height
Awning Size (manual/electric)
Fuel (gallons)
LPG (pounds)
Fresh Water (gallons)
Grey Water (gallons)
Waste Water (gallons)
Water Heater (gallons)
Furnace (BTUs)
Exterior Storage Capacity (cubic feet)

TREASURE ISLAND

22,000	22,000	22,000	22,00
26,000	26,000	26,000	26,00
242"	242"	242"	242"
36'-8"	37'-10"	37'-10"	37'-10
12'-7"	12'-7"	12'-7"	12'-7'
101"	101"	101"	101"
82"	82"	82"	82"
	21'	21'	13'/17
104	104	104	104
43	43	43	43
43	43	43	43
34,000	34,000	34,000	34,00
	176	176	176

**37DT** 

# R OPTIONS STANDARD

- Chassis 6.8L Triton V-10 Engine with 5 Speed ueShift® Automatic Transmission with Overdrive

### **CONSTRUCTION & EXTERIOR**

- Fiberglass Front and Rear Caps

- Double Electric Exterior Entrance Step
- Lighted Rotocast Storage Compartments
- Side Hinged Aluminum Baggage Doors

### **CONSTRUCTION & EXTERIOR OPTIONS**

### **AUTOMOTIVE & COCKPIT**

- Leatherette Driver & Passenger Captain's Chairs

- Integrated Side View Cameras
- and LCD Back-up Monitor
- iPod® Docking Station

### MULTIMEDIA

0

- DVD Player
- Video Selector Box

### **MULTIMEDIA OPTIONS**

- Exterior Entertainment Center with 26" LCD TV and Speakers (N/A 37GT)
- Exterior Entertainment Center with 32" LCD TV and Speakers (37GT Only)

### INTERIOR

- Euro Recliner with Leatherette Seating Surface and Ottoman (36FD Only)

- King Upgrade Innerspring Mattress (37KT Only)
- Queen Upgrade Innerspring Mattress (N/A 37KT)

### **INTERIOR OPTIONS**

- Electric Fireplace with Remote Control (36FD Only)(STD 37DT & 37KT)

### KITCHEN

- Solid Surface Range Covers
- Built-in Swing Out Waste Receptacle with Drop-Thru Access
- Fantastic® Power Vent in Kitchen

## **KITCHEN OPTIONS**

- 12 CuFt Side by Side Flush Mount Dometic Refrigerator (N/A 37KT)
- 3-Burner Range and Oven (N/A 36FD)

### **ELECTRICAL & PLUMBING**

- Battery Disconnect

- Water Heater Bypass Kit
- Shower with Surround
- Skylight in Shower
- Power Vent in Bathroom

- Easy Access Sewer Hose Storage Tube

### **ELECTRICAL & PLUMBING OPTIONS**







GOLD DUST FULL BODY PAINT



IMPORTANT - PLEASE READ: Information published within this brochure reflects product design, fabrication, material, components and specifications at the date of printing. If your vehicle was manufactured before this brochure was published this information may not be accurate because vehicles assembled before the brochure was published may not have the same design, fabrication, materials, components and specification as represented in the brochure. If your vehicle was manufactured after this sales brochure was published the representations may not be accurate because, for product improvement reasons, we reserve the unilateral right, at any time, without prior notice, to make changes in product design, material, components and specifications. The date the brochure was published (i.e. "Julian date') is set forth on the last page of the brochure. IF CERTAIN INFORMATION PUBLISHED WITHIN THIS BROCHURE IS SIGNIFICANT TO YOUR PURCHASING DECISION, PLEASE CONSULT WITH YOUR SELLING DEALERSHIP TO CONFIRM THAT THE INFORMATION IS ACCURATE WITH RESPECT TO THE VEHICLE YOU ARE CONSIDERING PURCHASING. Photographs in the brochure may depict optional equipment or may only be available in certain floor plans. We reserve the right to make changes in prices and models and to discontinue models without notice or obligation. Components, appliances and the chassis may have been manufactured in a calendar year before the vehicle's designated model year. All capacities are approximate. The actual length of the vehicle may differ from that indicated in the brochure due to variances in the manufacturing processes and/or installed components. All dry weights are based on standard model features and do not include optional features or equipment. Components, appliances and features may differ to conform to local codes. Due to EPA environmental restrictions, engine power and torque ratings may change during any model year. The Thor Motor Coach logo and its design are registered trademarks. Other products and company names are trademarks and/or registered trademarks of their respective manufacturer. While the color of the motorhome's exterior and the interior fabrics depicted in this brochure are fair and reasonable depictions, the colors depicted may not be exact match of the actual colors because of variances in photo processing and printing. Component part and appliance manufacturers issue limited warranties covering portions of the vehicle not covered under the limited warranty we issue. To learn specific details regarding warranty coverage please consult your selling dealership or review the warranty packet inside the vehicle.





YOUR LOCAL TMC DEALER:



RVIA

Go RVing.