# Fuse





## Why Fuse?

- Two functional floorplans
- Soft-touch Primera® furniture
- Contemporary, fun, and affordable with features that support active owners
- Available bike rack
- Powered, armless patio awning with LED lighting
- Ford® Transit diesel cutaway chassis
- Ford SYNC® 3 Navigation with Lane Departure Warning System
- Flex Bed System (23A)
- Optional solar panel/battery charger system



# **Fun Meets Affordability**

The Winnebago® Fuse™ proudly introduces the Ford® Power Stroke® diesel to America. This third generation high-performance engine has proven its worth overseas and is ready to put its 185-horsepower and 15-17 miles per gallon to work for you. It's a fitting chassis for a fun, contemporary Class C coach designed for active owners. Two floorplans each provide multiple, flexible sleeping spaces, wardrobe cabinets

and a full galley. And, while the Fuse is a budget-friendly coach, several premium features such as the FROLI® Deluxe Sleep System (23A), 6" multifunctional cab stereo/display, and a Carefree® Latitude patio awning come standard. You'll also enjoy the entertainment center with an HDTV tucked above the cab. See what happens when fun meets affordability in the Winnebago Fuse.







We put fun front and center with an entertainment center above the cab that boasts an HDTV, CD/DVD player, and AM/FM stereo all controlled by a handy remote. Take in your favorite movie from comfortable bench seats in the 23T or the TrueComfort+ sofa in the 23A. Both seating options are covered in soft Primera fabric that is beautiful and durable. Convenient USB ports in the lounge and bedroom allow you to keep your phones powered at all times. It's all part of the Fuse's mission to combine fun and functionality into an affordable coach that you'll be proud to call home.















A decorative backsplash and sliding cabinet doors sourced in the USA bring contemporary style and sustainability to the Fuse. The 23A presents a very user-friendly workspace with a microwave/convection oven, two-burner range, covers for the sink and range, and a flip-up countertop extension. In the 23T, a microwave, three-burner range, and an available oven make any meal possible.











The 23T is designed to make travel comfortable for multiple couples with a queen bed slideout and the Flex Bed System that converts the front seating areas into a large sleeping space. The 23A offers the full flexibility of the Flex Bed System, allowing you to switch between two twin beds or a large queen bed depending on your needs. Add the available HDTV and the bedroom becomes a second hangout room. A wardrobe and a compartment under the bed provide ample storage space.







Ergonomically designed and safety inspired, the Ford Transit chassis offers a comfortable ride and one of the clearest views of the road. It is the first American motorhome powered by the Ford Power Stroke diesel engine, delivering 15-17 MPG on the highway and the ability to run on diesel or B20 biodiesel. Inside, the MyFord® Touch system features SYNC® 3 technology for your wireless devices and a 6" display for navigation and SiriusXM® satellite radio control. A built-in lane departure warning system keeps you on the right track. When parked, the passenger seat can be turned to face the lounge.











The Fuse complements your active lifestyle with a lighted rear storage compartment for your outdoor gear along with an available bike rack. The Carefree Latitude powered patio awning extends quickly and effortlessly so you can focus on selecting the music for the built-in exterior speakers. Get set up quickly with an all-in-one service center for your water and drainage connections. A heated drainage system is available to extend your travel season into the colder months.





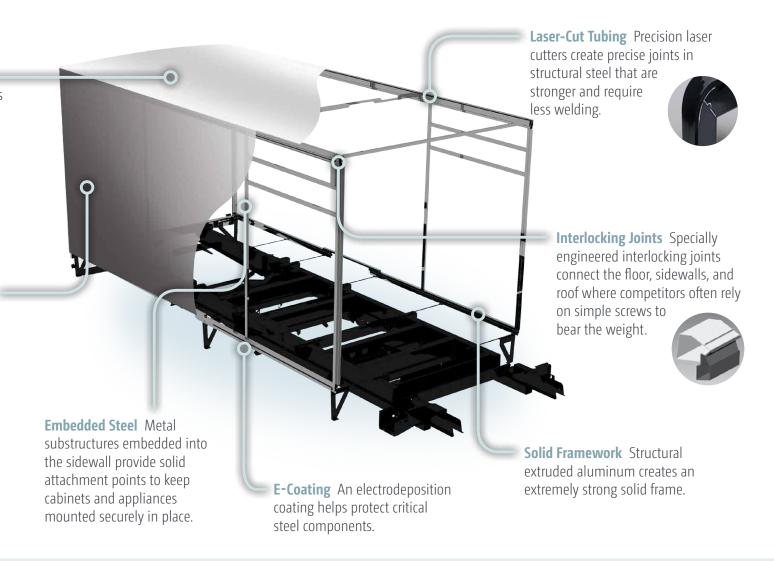


## **Fiberglass Roof**

The one-piece fiberglass roof is backed by a 10-year limited parts-and-labor roof skin warranty.

### Thermo-Panel® Sidewalls

By layering fiberglass and high-density block foam insulation with welded aluminum support structures, we create some of the industry's strongest, most durable and lightweight sidewalls.





Every coach—from our smallest Class C to our largest diesel-pusher model—is built to Winnebago's® legendary SuperStructure® construction design. It's a process developed and refined over more than 50 years of building some of the strongest, most durable coaches in the industry.

WINNEBAGO

Before rolling out of our factories, every coach undergoes an extensive 113-point inspection. Each coach also passes a high-pressure water test that simulates rain at a rate of 50-inches per hour to check for leaks. During the design process, our computer simulations, physical testing center, and rigorous test track ensure each model is built to last.

At Winnebago, we treat the features you can't see with the same care as the ones you can. Look in the access panels of some of our competitors' coaches and you'll see loose insulation and wires haphazardly strewn about. Winnebago maintains a clean fit and finish throughout so your coach will last for the long haul.



space to an awkward off-the-shelf component size.























Visit **BetterBuiltRVs.com** to gain real insight into what goes into a Winnebago motorhome.

## TAKE A TOUR We're proud of our processes, We're proud of state-of-the-art facilities, and the people who make Winnebago number one. We invite you to visit our complex in Forest City, Iowa, for a firsthand look at the dedication and technology behind every motorhome we build.

Call (641) 585-6936 or (800) 643-4892 or visit us online at WinnebagoInd.com/company/visit for more information.









Choose from three fabric collections and two wood finishes.

## **Spark**





Washed Maple Glazed Driftwood

Winnebago® reserves the right to change décor materials and specifications without notice or obligation.





Choose from three fabric collections and two wood finishes.

## **Blueprint**









Glazed Driftwood

Winnebago® reserves the right to change décor materials and specifications without notice or obligation.





Choose from three fabric collections and two wood finishes.

## **Jumper**







Washed Maple

Glazed Driftwood

Winnebago® reserves the right to change décor materials and specifications without notice or obligation.





The Fuse comes in this stylish deluxe graphics package.

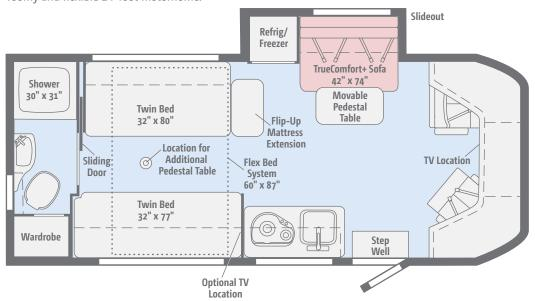






## **23A**

A lounge slideout with the TrueComfort+ sofa, along with twin beds with the Flex Bed System create a roomy and flexible 24-foot motorhome.



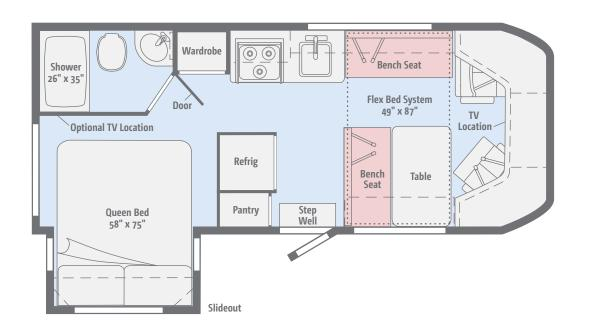






## **23T**

The entire front lounge converts into a generous sleeping area that pairs perfectly with the rear slideout with a queen bed.







| Weights & Measures                                     | 23A    | 23T    |
|--|--------|--------|
| Length   | 24'    | 24'    |
| Exterior Height <sup>1</sup>                           | 10'2"  | 10'2"  |
| Exterior Width <sup>2</sup>                            | 7'6"   | 7'6"   |
| Exterior Storage <sup>3</sup> (cu. ft.)                | 23.1   | 36.2   |
| Awning Length  | 16'    | 10'4"  |
| Interior Height  | 6'8"   | 6'8"   |
| Interior Width   | 7'3"   | 7'3"   |
| Freshwater Tank Capacity <sup>4</sup> (gal.)           | 27     | 33     |
| Water Heater Capacity (gal.)                           | 6      | 6      |
| Holding Tank Capacity - Black/Gray <sup>4</sup> (gal.) | 43/40  | 40/43  |
| LP Capacity <sup>s</sup> (gal.)                        | 13     | 13     |
| Fuel Capacity (gal.)                                   | 25     | 25     |
| GCWR <sup>6</sup> (lbs.)                               | 13,500 | 13,500 |
| GVWR (lbs.)  | 10,360 | 10,360 |
| GAWR - Front (lbs.)                                    | 4,130  | 4,130  |
| GAWR - Rear (lbs.)                                     | 7,275  | 7,275  |
| Wheelbase  | 156"   | 156"   |
| Seating Capacity                                       | 4      | 4      |

## Ford® Transit Chassis

185-hp. 3.2L I5 diesel engine, 6-speed automatic overdrive transmission w/SelectShift®

**Trailer Hitch**<sup>6</sup> 5,000-lb. drawbar/350-lb. maximum vertical tongue weight

7-pin trailer connector

Stainless steel wheel liners

#### **OPTIONAL EQUIPMENT**

**Electric stabilizing jacks** 

Stylized alloy wheels

## **Cab Conveniences**

**Cab seats** armrests, fixed lumbar support, adjustable headrest, and multi-adjustable recline/slide (driver seat only)

**SYNC® 3** w/MyFord® Touch, navigation, 6" multifunction HD display, SiriusXM® satellite radio, lane departure warning system

Rearview Monitor System w/color camera

Airbags driver and front passenger

3-point seat belts

**Cruise control** 

Power steering w/tilt wheel

12-volt powerpoints

Power door locks

Sunvisors

Power exterior mirrors w/defrost/turn signal

Cab window privacy panels

**Black vinyl flooring** 

## Interior

**32" HDTV** 

**Coach Stereo System** AM/FM, CD/DVD player, Bluetooth, front input jack, and alarm clock

Satellite system ready

MCD blackout roller shades

**Tinted windows** 

**Amplified digital HDTV antenna** 

Systems monitor panel

Roof vent

Vinyl ceiling

**LED lighting** 

Assist bar

Vinyl flooring throughout

**USB** chargers

#### **OPTIONAL EQUIPMENT**

Powered ventilator fan

**Dual-pane acrylic windows** 

## **Galley**

Laminate countertops

Flip-up countertop extension (23A)

Double-door refrigerator/freezer

**2-burner range top** w/glass cover (23A)

**3-burner range top** (23T)

Microwave oven w/touch control (23T)

Microwave/convection oven w/touch control (23A)

**Decorative backsplash** w/indirect lighting

Stainless steel sink w/sink cover

Pantry (23T)

#### **OPTIONAL EQUIPMENT**

**3-burner range top w/oven** (23T)

### Bath

Skylight

Flexible showerhead

Retractable, self-cleaning shower screen

**Toilet** w/foot pedal

Fiberglass sink molded into countertop

**Shower** w/wall surround

Powered roof vent

Mirror

Medicine cabinet

Robe hook(s)

Towel ring(s)

Tissue holder

## **Bedroom**

Room divider curtain

Flex Bed System (23A)

**Deluxe Sleep System** w/adjustable headrest (23A)

Twin beds w/foam mattresses and access to storage below (23A)

**Queen bed** w/memory foam mattress and mattress cover (23T)

#### OPTIONAL EQUIPMENT

**24" HDTV** 

### **Exterior**

**Porch light** w/interior switch

Premium high-gloss skin

Lighted rear storage compartment

**Exterior speaker system** 

Powered patio awning w/LED lighting

Aluminum cab steps w/ground-effect LED lighting

Ladder

#### **OPTIONAL EQUIPMENT**

Bike rack





## **Heating & Cooling System**

**20,000 BTU low-profile, ducted furnace Low profile air conditioner** w/1,800-watt heat strip

## **Electrical System**

Exterior AC duplex receptacle and TV jack
AC/DC load center, 45-amp. converter/charger
2,500-watt Cummins® Onan® LP generator
30-amp power cord
Coach battery disconnect system
Automatic dual-battery charge control
Auxiliary start circuit
Deep-cycle, Group 24 battery

### OPTIONAL EQUIPMENT

Solar panel/battery charger

2 deep-cycle, Group 24 battery

## **Plumbing System**

**Service Center** city water hookup, exterior wash station w/lighted pump switch, sewer hose, coiled water hose, QuickConnect®, and sprayer head

Water tank fill w/lockable door

Water heater

TrueLevel™ holding tank monitoring system
Permanent-mount LP tank w/gauge
On-demand water pump
Water system winterization package
Holding tank flushing system

#### **OPTIONAL EQUIPMENT**

**Heated drainage system** 

## Safety

Child seat tether anchor (23T)

LP, smoke, and carbon monoxide detectors

10 BC fire extinguisher

Ground fault interrupter

## Warranty<sup>6</sup>

12-month/15,000-mile basic limited warranty<sup>7</sup> 36-month/36,000-mile limited warranty on structure<sup>7</sup>

10-year limited parts-and-labor warranty on roof  $\mathbf{skin}^{7}$ 

#### FOOTNOTES

- The height of each model is measured to the top of the tallest standard feature and is based on the curb weight of a typically equipped unit. The actual height of your vehicle may vary by several inches depending on chassis or equipment variations. Please check with your dealer for further information.
- The load capacity of your motorhome is designated by weight, not by volume, so you cannot necessarily use all available space when loading your motorhome.
- Capacities are based on measurements prior to tank installation. Slight capacity variations can result due to installation applications.
- Capacities shown are tank manufacturer's listed water capacity (W.C.). Actual filled LP capacity is 80% of listing due to overfilling prevention device on tank.
- Actual towing capacity is dependent on your particular loading and towing circumstances which includes the GVWR, GAWR, and GCWR as well as adequate trailer brakes. Please refer to the Operator's Manual of your vehicle for further towing information
- 6. See separate chassis warranty.
- 7. See your dealer for complete warranty information.

NA Not Available

Not all items available in combination. See dealer for details.

Winnebago's continuing program of product improvement makes specifications, equipment, model availability, and prices subject to change without notice. Published content reflects the most current product information at time of printing. Please consult your dealer for individual vehicle features and specifications.















Let us host Adventure



WGOAdventures.com





From RV to personal insurance, Winnebago RV Insurance can provide all the coverage and services you need to feel at home on the road.

For more information: (800) 642-4892

Connect with Winnebago (Click one of the following)











# Welcome to GoLife!

Visit our lifestyle blog for motorhome news, personal travelogues, and community stories. **WinnebagoLife.com** 



# PREFERRED CARE PROGRAM

We back our motorhomes with best-in-class support both before and after the sale:

- 12-month/15,000-mile basic limited warranty
- 36-month/36,000-mile limited warranty on structure
- 10-year limited parts-and-labor warranty on fiberglass roof
- Complimentary 24-hour roadside assistance program



- TripSaver® Fast Track
   Parts guarantees that
   in-stock warranty parts
   ship directly to your
   dealer within 24 hours
- National dealer service network

For more information: WGOService.com







## Join the Club, Join the Fun

Here's the perfect way to begin your life on the road as the owner of a new Winnebago – by joining the exclusive WIT Club. Start your adventure with other fun-loving WIT Club members from across the country and get the most out of your new Winnebago motorhome.



#### Members enjoy:

- Caravans and rallies
- Newsletters
- Local and state group activities
- RV travel benefits

See more at WITClub.com



## **Grand National Rally**

Each year, thousands of Winnebago owners descend upon Forest City, Iowa. Rally-goers enjoy an unforgettable week reconnecting with friends, taking tours, participating in activities, and more. Join the adventure next July!

# WINNEBAGO

## **CONTACT US**

#### **GENERAL INQUIRIES**

Corporate Switchboard (641) 585-3535

### CURRENT PRODUCT OWNER AND SERVICE-RELATED INQUIRIES

(800) 537-1885 or@winnebagoind.com

#### **NEW VEHICLE SALES INQUIRIES**

sales@winnebagoind.com

#### **FAX**

(641) 585-6966

#### POSTAL ADDRESS

Winnebago Industries, Inc. P.O. Box 152 Forest City, IA 50436

#### STREET ADDRESS

Winnebago Industries, Inc. 605 West Crystal Lake Road Forest City, IA 50436